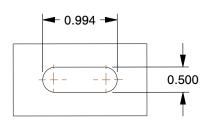
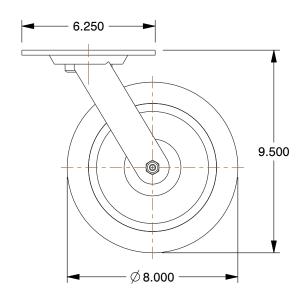
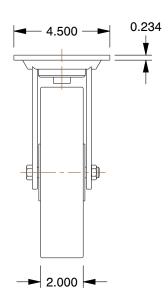


MOUNTING HOLE DETAILS







NOTES:

1. LOAD RATING: 1750 lb. 2. WHEEL COLOR: Gray

3. FRAME FINISH: Zinc Chromate

4. CASTER WHEEL BEARINGS : Roller

5. CASTER FRAME MATERIAL : Steel

6. CASTER WHEEL SHAPE: Standard 7. CASTER CORE MATERIAL: Cast Iron

8. CASTER WHEEL/TREAD MATERIAL : Cast Iron

9. CASTER WHEEL/TREAD MATERIAL: Cast IIIII
9. CASTER LOAD RATING RANGE: Medium-Duty

10. CASTER SUB TYPE: Swivel



100 Grainger Parkway, Lake Forest, Illinois 60045-5201 1-(800) GRAINGER, 1-(800) 472-4643, (847) 535-1000 www.grainger.com This file and any associated information and specifications are provided for reference and evaluation purposes only, and is subject to change without notice. Grainger makes no representations, warranties or guarantees as to the appropriateness, accuracy, completeness, or suitability for any purpose, of the file, information or specifications.

You are solely responsible for the use of the file, information or specifications.

This drawing is the property of GRAINGER. It contains confidential, proprietary information that is GRAINGER property. Do not disclose to or duplicate for others except as authorized by GRAINGER.

SCALE

0.22

COMPONENT	Plate Caster	
1NVU4		UNIT
		INCH
		SHEET
Swivel Plate Ca	astr, Cst Iron, 8 in, 1750 lb	1 of 1