



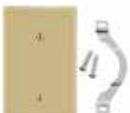
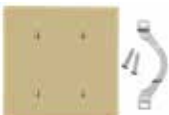



## Blank Wallplates, Box Mount

Description	Color	Thermoplastic			Material	Metal Catalog Number
		Standard	Mid-Size	Jumbo		
1-Gang, 1-Blank, Box Mount 	Black	<b>P13BK</b>	<b>PJ13BK</b>	-	Aluminum	<b>SA13A</b>
	Brown	<b>P13</b>	<b>PJ13</b>	-	Brass	<b>SB13</b>
	Gray	<b>P13GY</b>	<b>PJ13GY</b>	-	Brass Plated	-
	Ivory	<b>P13I</b>	<b>PJ13I</b>	<b>NPJJ13I</b>	Chrome	<b>SCH13</b>
	Light Almond	<b>P13LA</b>	<b>PJ13LA</b>	<b>NPJJ13LA</b>	S/S 302/304	<b>SS13</b>
	White	<b>P13W</b>	<b>PJ13W</b>	<b>NPJJ13W</b>	S/S 430	<b>SS13L</b>
2-Gang, 2-Blank, Box Mount 	Black	<b>P23BK</b>	-	-	Aluminum	<b>SA23</b>
	Brown	<b>P23</b>	<b>PJ23</b>	-	Brass	<b>SB23</b>
	Gray	<b>P23GY</b>	-	-	Brass Plated	①
	Ivory	<b>P23I</b>	<b>PJ23I</b>	-	Chrome	<b>SCH23</b>
	Light Almond	<b>P23LA</b>	<b>PJ23LA</b>	-	S/S 302/304	<b>SS23</b>
	White	<b>P23W</b>	<b>PJ23W</b>	-		
3-Gang, 3-Blank, Box Mount 	Ivory	<b>P33I</b>	-	-	Aluminum	①
	White	<b>P33W</b>	-	-	Brass	①
4-Gang, 4-Blank, Box Mount 	Ivory	<b>P43I</b>	-	-	Brass Plated	①
	White	<b>P43W</b>	-	-	Chrome	①
					S/S 302/304	<b>SS43</b>

## Blank Wallplates, Strap Mount

Description	Color	Thermoplastic			Material	Metal Catalog Number
		Standard	Mid-Size	Jumbo		
1-Gang, 1-Blank, Strap Mount 	Black	<b>P14BK</b>	-	-	Aluminum	①
	Brown	<b>P14</b>	-	-	Brass	<b>SB14</b>
	Gray	<b>P14GY</b>	-	-	Brass Plated	①
	Ivory	<b>P14I</b>	-	-	Chrome	①
	Light Almond	<b>P14LA</b>	-	-	S/S 302/304	<b>SS14</b>
	Red	<b>P14R</b>	-	-		
	White	<b>P14W</b>	-	-		
2-Gang, 2-Blank, Strap Mount 	Black	<b>P24BK</b>	-	-	Aluminum	①
	Brown	<b>P24</b>	-	-	Brass	①
	Gray	<b>P24GY</b>	-	-	Brass Plated	①
	Ivory	<b>P24I</b>	-	-	Chrome	①
	Light Almond	<b>P24LA</b>	-	-	S/S 302/304	<b>SS24</b>
	Red	<b>P24R</b>	-	-		
	White	<b>P24W</b>	-	-		
3-Gang, 3-Blank, Strap Mount 					Aluminum	①
					Brass	①
					Brass Plated	①
					Chrome	①
					S/S 302/304	<b>SS34</b>

Note: Thermoplastic wallplates feature pre-inserted captive screws for faster assembly in single gang configurations.

① Available as a custom wallplate, see pages O-32 to O-34. Consult custom wallplates section for additional openings and combinations.

Dimensions in Inches (mm)