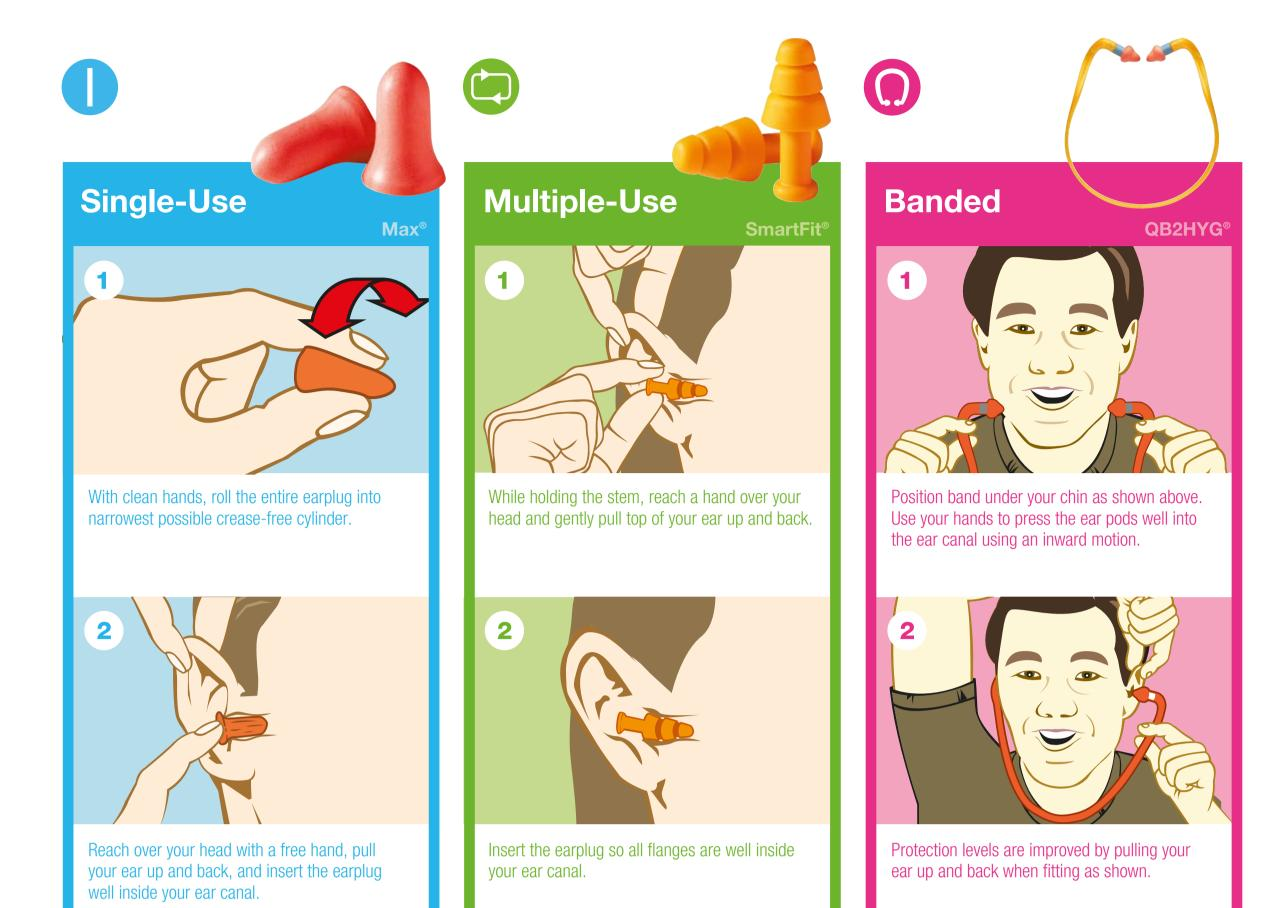

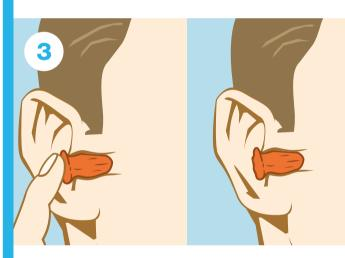
# Earplug Fitting Instructions










Hold for 30-40 seconds, until the earplug fully expands. If properly fitted, the end of the earplugs should not be visible to someone looking at you from the front.



If properly fitted, the tip of the earplug stem may be visible to someone looking at you from the front.



In a noisy environment, lightly press the band inward with your fingertips as shown. You should not notice a significant difference in noise level.

## Get the most out of your earplugs

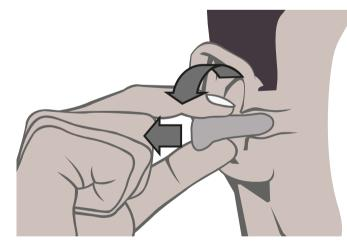


**Acoustical Check** 

In a noisy environment, with earplugs inserted, cup your hands over your ears and release. Earplugs should block enough noise so that covering your ears with your hands should not result in a significant noise difference.



**Proper Fit** If either or both earplugs do not seem to be fitted properly, remove the earplug and re-insert.



Removal Gently twist earplug while slowly pulling in an outward motion for removal.

### **Keys to Successful Hearing Protection** with Earplugs

#### Wear

Read and follow all earplug fitting instructions.

#### Selection

Avoid overprotection in minimal noise environments in selecting the best earplug for your situation, consider noise levels and your need to communicate with co-workers or hear warning signals on the job.

#### Maintenance

Inspect earplugs prior to wear for dirt, damage or hardness - discard immediately if compromised.

#### Hygiene

For proper hygiene, discard Single-Use earplugs after use.

#### Storage

With proper maintenance, Multiple-Use earplugs can last for 2-4 weeks; clean with mild soap/water and store in a case when not in use.

#### Clean & replace

Clean and replace pods on Banded earplugs regularly.





DISCLAIMER: If the above-mentioned recommendations are not followed, the protection and function afforded by the earplugs may be severely impaired. This may cause consequences for the user for which Honeywell Safety can not be held responsible. Honeywell Safety can not guarantee that any type of warning signals including communication with other people in the surroundings can be heard and understood by the wearer of this hearing protection. The sound level and the frequency content of the background noise can vary in different situations. WARNING: All hearing protection, use, care andmaintenance of this device. Improper selection (including under/over protection), the user is responsible for the proper selection, use, care andmaintenance of this device. Improper selection (including under/over protection), use, care andmaintenance of this device. use or maintenance may lead to serious hearing loss. If there are any questions concerning this product contact your safety supervisor or Honeywell Safety.